Leveraging Internet of Things (IOT) for an Efficacious Monitoring of the Lung Function for Asthma Patient

Janit Puri

ABSTRACT-

Asthma influences in excess of 334 million individuals on the planet. Asthmatics experience issues in breathing because of aviation route block which was brought about by contamination and narrowing of the plane. Mostly spirometry was utilized to gauge the breeze stream deterrent and the lung work. The gear used for assessing are huge and require checking. So we are utilizing Portable Peak Flow Meters to screen the patient distantly. Compact spirometers that have as of late been associated with an outer cell phone have been created. Self-checking together encourages doctors and patients to have the executives throughout ongoing recognition and to gracefully on-time treatment. Traditional spirometry investigate is by and by the best gratitude to diagnosing the seriousness of respiratory organ capacities and their reaction to treatment, nonetheless, it needs administration. To help the individuals who are influenced we had planned a gadget to play out their ordinary exercises. With the assistance of the sensors like residue, temperature, stickiness and gauge, the information has been gathered and afterward it is transferred to the cloud for additional investigation. The information transferred in the cloud will be gotten by a concerned specialist or the overseer of the patient.

I. INTRODUCTION

ASTHMA is an endless provocative lung contamination which impacts the respiratory parcel notwithstanding it is depicted by amplified affectability to various lifts. Reformist instigation may cause the air ways to wither and bring natural liquid age, bringing about diminished wind current to the lungs. Asthma has indications like wheeziness, breath brevity and chest cosiness [1]. The power of a ludicrous strengthening of asthma, which we are calling as an asthma assault, is eccentric and can be dead genuine. Regardless of the way that we've clinical prescriptions to diminish the asthma results, there is no fix.

The indications for the patients influenced with asthma sickness can be shifted from individual to individual. The manifestations which have rare asthma assaults will be happened in specific occasions, for example, while going with works out. The significant manifestation which incorporate the windedness for example it causes issue during breathing which can cause coronary failure. The snugness is caused in chest when work in eat in serious degree by the patients. It likewise an explanation behind the aggravations in dozing. A difficulty is caused during dozing, for example, whisling sort of sound is created. Here and there because of the low oxygen content climate where the patients can't breath appropriately. If there should be an occurrence of this bind, whishing is caused which prompts breathing issue while breathing out. This indication is basic sign for asthma. The hacking and wheezing which assaults the worry are declined based on the ecological conditions. The later stage will incorporate the expanded trouble of relaxing. It tends to be estimated through a pinnacle stream meter in which we can gauge the working of lungs. The asthma patients are given an inhaler in which it is stacked with medication for the worry phase of illness. The medication in the inhaler which is of powder type. At the point when it is squeezed, the inhaler will deliver a medication which can be breathed in without any problem. The asthma which may arrive at a more awful condition, when the air is cold and dry, subsequently the activity is initiated as asthma. A few elements which can incorporate the working spot aggravations which are set off by compound types of exhaust, gases or residue. They are likewise brought about via airborne substance, for example, dust, misuse of cockroach, form spores and dried spill shack by pets (Fasidi et al. 2019).

e-ISSN: 2455-5134, p-ISSN: 2455-9059

II. ITEMS AND TECHNIQUE

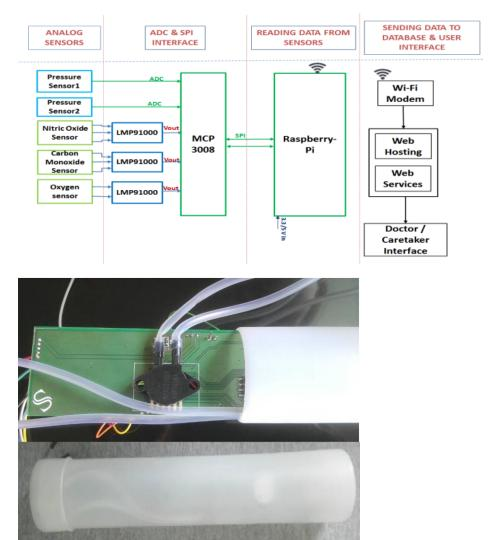


Fig.1: a) Block Diagram of the Device.

b) The Portable lung function Monitoring device

A. Portable design of asthma monitoring devices and its layout

1) Layout of Device: another diminished asthma screen has been made to perceive a few fundamental lung work restricts and send numbers to an Internet of things (IoT) stage called Thing talk. Patients pass in a dispersing chamber with created sensors identified with savvy information getting gadget [11, 12]. A Raspberry Pi with a Wi-Fi dongle or an Ethernet associate relationship as in the image (Figure 1), if we utilize more customary kinds of R-Pi, in any case, Raspberry-Pi2 has an inside Wi-Fi module without the game plan settings We may course the information truly on a specific site or our site. In the wake of playing out the test, the readings presented on the site page will be inspected by the master and the watchman of the patient by that the whole example of examining the information will wind up being less unpredictable without visiting the clinical office for the bit by bit tests.

2) Flow Chamber Terms: For estimating the breathed out air, a slim layer volumetric stream meter was changed by the typical aspiratory stream rates (Fig. 2). Such a stream meter licenses brief stream assessment in a cylinder. It takes after the Bernoulli

e-ISSN: 2455-5134, p-ISSN: 2455-9059

block theory, which portrays the properties of the compelled stream through the obstacle of a giant width tube into a more modest entry Diameter [13].

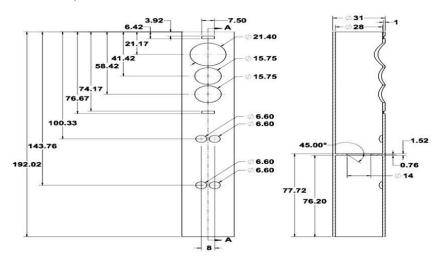


Fig.2: Flow chamber specifications.

3) Choosing Sensors: It is acclimated live barometrical weight and conjecture momentary changes inside the climate. because of air pressure conjointly changes with rise. Along these lines change in geological conditions investigated.

4) Microcontroller: The regulator unit is the primary equipment of the framework wherein all the sensor units are legitimately associated and empower cloud access. The limit esteems are set for every sensor exclusively by estimating the physical boundaries of the patients. In the event that any anomalies are recognized in the patient, quickly the specialists and patients are cautioned.

B. Arranging and validating performance of hardware

1) Pressure Sensor setting: The natural residue causes prompt breathing issues in asthma patients. This gadget offers a legitimate sign of the air quality in Associate in Nursing setting by estimation the residue focus. The material level inside the air is estimated by numeration the Low Pulse Occupancy time in given sum. LPO time is corresponding to PM fixation. It is a small sensor module which can be utilized in wearable gadgets.

2) Humidity Sensor: Reduction in the temperature or expansion in dampness straightforwardly impacts the patient which energize wheezing. The Humidity and Temperature sensors are utilized to detect the change in barometrical conditions.

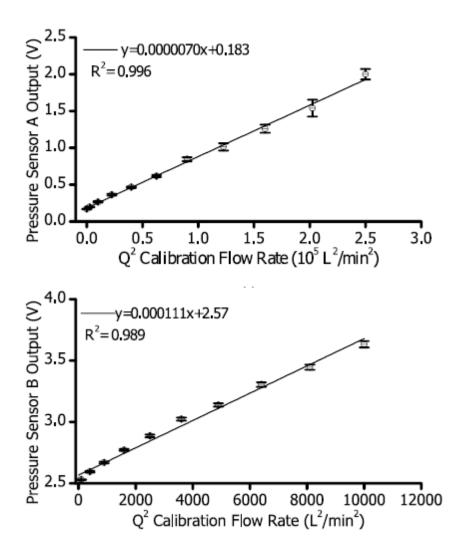


Fig.3: a) Calibration of Pressure sensor A.b) Calibration of Pressure sensor B.

3) Barometer Sensor: It is acclimated live air weight and gauge momentary changes inside the climate. because of air pressure conjointly differs with rise. Along these lines change in topographical conditions broke down.

III. RESULTS

In order to recuperate the sensors' data, a convenient application was made. The application will continue running on a serious cell phone and recoups the data distantly using distributed storage. This data is being dealt with by differentiating it and some pre-described qualities in the application's direction and gives a yield that would be constrained by those characteristics. Should any deviation from the commonplace segments edge of the characteristic boundaries i.e sensor information? which can inevitably trigger an asthma attack, the flexible application will instantly educate the patient regarding his/her prosperity status and natural risks or conceivably send an alert message including the patient's territory encourages and address to some predefined numbers on the system subject to the application reasoning guidelines.

Utilization time of a system is the accompanying stage to be considered after a viable arrangement of the structure. It incorporates the route toward describing how the structure should be manufactured, ensuring that the system is operational and used, and ensuring that the structure fulfils quality rule. The essential inspiration driving use is to construct system parts that meet the essential made toward the starting season of the structure life cycle. These parts are then organized to shape the widely appealing aggregates and in the long run the system needed structure. Testing of the system trails the execution, testing is done to measure the structure acclimation to assurance and to ensure comfort by customers of the system.

Channels - Apps Cor Add Vis 🖉 Data Export % More Information Channel Stats Created: 11 months ago Updated: about 23 hours ago Last entry: about 23 hours ago Entries: 66789 ield 1 Charl 🥖 🗙 Nitric Oxide Sensor Oxygen Sensor 2 date 15:00 15:10 15:20 eld 3 Ch 0 1 Pressure Sensor1 Carbon Monoxide Sensor Į. 15:10 15:20 14:50 15:00 15:10 15:20 15:00 Date 0 / × 1d 6 Ch 0 / 1 Pressure Sensor2 Peak Expiratory Flow ThingSpeak ** channels -Add Visualizations 🛿 Data Export % More Info Channel Stats Created: 11 months ago Updated: less than a minu Last entry: less than a min Entries: 68135 ite ago iute ago eld Z Cha 0 / × Oxygen Sensor Nitric Oxide Sensor 2 x essure Sensor1 Carbon Monoxide Sensor arwa.aha Ψu 16.00 16:00 > 🥕 😠

Fig.4: a) Readings when the device in off state. b) Readings when the patient performs the test.

e-ISSN: 2455-5134, p-ISSN: 2455-9059

IV. CONCLUSION

As we proposed a keen asthma individual consideration framework to help the patients in respects of the change in natural conditions they exist. In this framework we estimated environmental weight, temperature, stickiness and residue fixation. The deliberate sensor esteems are constantly transferred in the cloud worker, through which the patients' medical issue can be checked whenever anyplace by the specialist and guardian. The exhibition estimations and order precision were assessed through trials. Future work includes actualizing the arranged framework with genuine patients and care guides as a check preliminary. Instrument stream evaluation is refined utilizing a flowmeter furnished with two differential weight sensors, each set to a gigantic piece of the customary volumetric stream grows. High stream rates are made near the start of the spirometry move, and weight sensor A was depended upon to guarantee that the instrument definitively assets Peak expiratory stream (PEF) respects. There was no monstrous difference between the Peak expiratory stream (PEF) regard reviewed by a clinical spirometer, and that got with the asthma screen. Like this, the weight sensor A suitably measures the Peak expiratory stream (PEF). The weight sensor B has seen the regular for low stream rates (<50 L/min) after a spirometry move.